AWK-1137C Series

Industrial 802.11a/b/g/n wireless client



Features and Benefits

- IEEE 802.11a/b/g/n compliant client
- · Comprehensive interfaces with one serial port and two Ethernet LAN ports
- Millisecond-level Client-based Turbo Roaming¹
- 2x2 MIMO future-proof technology
- · Integrated robust antenna and power isolation
- Anti-vibration design
- · Compact size for your industrial applications
- · Easy setup and deployment with AeroMag

Certifications



Introduction

The AWK-1137C is an ideal client solution for industrial wireless mobile applications. It enables WLAN connections for both Ethernet and serial devices, and is compliant with industrial standards and approvals covering operating temperature, power input voltage, surge, ESD, and vibration. The AWK-1137C can operate on either the 2.4 or 5 GHz bands, and is backwards-compatible with existing 802.11a/b/g deployments to future-proof your wireless investments.

Industrial Ruggedness

- Integrated antenna and power isolation designed to provide 500 V insulation protection against external electrical interference
- -40 to 75°C wide operating temperature models (-T) available for smooth wireless communication in harsh environments

Mobility-oriented Design

- Client-based Turbo Roaming¹ for < 150 ms roaming recovery time between APs
- · MIMO technology to ensure transmitting and receiving capability while on the move
- Anti-vibration performance (with reference to IEC 60068-2-6)

Easy Integration

- · Semi-automatically configurable to reduce deployment cost
- · AeroMag support for error-free setup of your industrial applications' basic WLAN settings
- · Various communication interfaces for connecting to different types of devices
- · One-to-many NAT to simplify your machine setup

Specifications

WLAN Interface

WLAN Standards	802.11a/b/g/n 802.11i Wireless Security
Modulation Type	DSSS OFDM MIMO-OFDM
Frequency Band for US (20 MHz operating channels)	2.412 to 2.462 GHz (11 channels) 5.180 to 5.240 GHz (4 channels) 5.260 to 5.320 GHz (4 channels) ²

 The Turbo Roaming recovery time indicated herein is an average of test results documented, in optimized conditions, across APs configured with interference-free 20-MHz RF channels, WPA2-PSK security, and default Turbo Roaming parameters. The clients are configured with 3-channel roaming at 100 Kbps traffic load. Other conditions may also impact roaming performance. For more information about Turbo Roaming parameter settings, refer to the product manual.

 DFS (Dynamic Frequency Selection) channel support: In AP mode, when a radar signal is detected, the device will automatically switch to another channel. However, according to regulations, after switching channels, a 60-second availability check period is required before starting the service.



5.500 to 5.700 GHz (11 channels) 5.745 to 5.825 GHz (5 channels)Frequency Band for EU (20 MHz operating channels) 5.180 to 5.240 GHz (4 channels) 5.260 to 5.320 GHz (11 channels)Wireless SecurityWEP encryption (64-bit and 128-bit) WPAWPA2-PersonalTransmission Rate802.111. fo 11 Mbps 802.111. fo 5 GH 20 S02.111 (5 GHz)Transmitter Power for 802.111 (5 GHz)231.5 dBm @ KCS0/3 20 MHz 182.15 dBm @ MCS3/15 20 MHz 233.15 dBm @ 1 Mbps 251.5 dBm @ 1 Mbps 251.5 dBm @ 1 Mbps 251.5 dBm @ 5.5 Mbps 251.5 dBm @ 5.5 Mbps 251.5 dBm @ 6.5 Mbps 251.5 dB	Frequency Band for JP (20 MHz operating channels)	5.745 to 5.825 GHz (5 ch 2.412 to 2.472 GHz (13 c 5.180 to 5.240 GHz (4 ch 5.260 to 5.320 GHz (4 ch 5.500 to 5.700 GHz (11 c 2.412 to 2.484 GHz (14 c	annels) hannels) annels) annels) ³ hannels) ³		
5.180 to 5.240 GHz (4 channels) 5.500 to 5.700 GHz (11 channels) 5.500 to 5.700 GHz (11 channels) 5.500 to 5.700 GHz (11 channels) 5.180 to 5.240 GHz (4 channels) 5.500 to 5.700 GHz (11 channels)Wireless SecurityWEP encryption (64-bit and 128-bit) WPA/WPA2-Enterprise (IEEE 802.1X/RADIUS, TKIP, AES) WPA/WPA2-PersonalTransmission Rate802.11b: 1 to 11 Mbps 802.11b: 1 to 5.5 to 500 Mbps 802.11n: 6.5 to 54 Mbps 802.11n: 6.5 to 54 Mbps 18±1.5 dBm @ 6 to 24 Mbps 18±1.5 dBm @ MCS07/15 20 MHz 18±1.5 dBm @ MCS07/15 40 MHz 18±1.5 dBm @ MCS07/15 40 MHz 18±1.5 dBm @ 11 Mbps 25±1.5 dBm @ 15 Mbps 25±1.5 dBm @ 15 Mbps 25±1.5 dBm @ 11 Mbps 	Frequency Band for JP (20 MHz operating channels)	5.180 to 5.240 GHz (4 ch 5.260 to 5.320 GHz (4 ch 5.500 to 5.700 GHz (11 c 2.412 to 2.484 GHz (14 c	annels) annels) ³ hannels) ³		
5.180 to 5.240 GHz (4 channels) 5.260 to 5.320 GHz (4 channels) 5.500 to 5.700 GHz (11 channels) 5.500 to 5.700 GHz (11 channels)Wireless SecurityWEP encryption (64-bit and 128-bit) WPA/WPA2-Enterprise (IEEE 802.1X/RADIUS, TKIP, AES) WPA/WPA2-PersonalTransmission Rate802.11b: 1 to 11 Mbps 802.11a/g: 6 to 54 Mbps 802.11a/g: 6 to 54 Mbps 802.11n: 6.5 to 300 MbpsTransmitter Power for 802.11a23±1.5 dBm @ 6 to 24 Mbps 21±1.5 dBm @ 36 Mbps 18±1.5 dBm @ MCS0/8 20 MHz 18±1.5 dBm @ MCS0/8 20 MHz 18±1.5 dBm @ MCS0/15 20 MHz 23±1.5 dBm @ MCS0/15 20 MHz 23±1.5 dBm @ 10 MbpsTransmitter Power for 802.11b26±1.5 dBm @ 1 Mbps 26±1.5 dBm @ 1 Mbps 			honnolo)		
WPA/WPA2-Enterprise (IEEE 802.1X/RADIUS, TKIP, AES) WPA/WPA2-PersonalTransmission Rate802.11b: 1 to 11 Mbps 802.11a/g: 6 to 54 Mbps 802.11n: 6.5 to 300 MbpsTransmitter Power for 802.11a23±1.5 dBm @ 6 to 24 Mbps 20±1.5 dBm @ 36 Mbps 21±1.5 dBm @ 48 Mbps 18±1.5 dBm @ MCS0/8 20 MHz 18±1.5 dBm @ MCS0/8 40 MHz 23±1.5 dBm @ MCS0/8 40 MHzTransmitter Power for 802.11b26±1.5 dBm @ 1 Mbps 26±1.5 dBm @ 1 Mbps 26±1.5 dBm @ 1 Mbps 26±1.5 dBm @ 6 to 24 Mbps 22±1.5 dBm @ 11 MbpsTransmitter Power for 802.11g23±1.5 dBm @ 6 to 24 Mbps 22±1.5 dBm @ 36 Mbps 20±1.5 dBm @ 36 Mbps 20±1.5 dBm @ 48 Mbps 19±1.5 dBm @ 54 MbpsTransmitter Power for 802.11n (2.4 GHz)23±1.5 dBm @ MCS0/8 20 MHz		5.260 to 5.320 GHz (4 ch	annels) annels) ³		
802.11a/g: 6 to 54 Mbps 802.11n: 6.5 to 300 MbpsTransmitter Power for 802.11a23±1.5 dBm @ 6 to 24 Mbps 21±1.5 dBm @ 36 Mbps 20±1.5 dBm @ 48 Mbps 	Wireless Security	WPA/WPA2-Enterprise (TKIP, AES)	
21±1.5 dBm @ 36 Mbps 20±1.5 dBm @ 48 Mbps 18±1.5 dBm @ 54 MbpsTransmitter Power for 802.11n (5 GHz)23±1.5 dBm @ MCS0/8 20 MHz 18±1.5 dBm @ MCS7/15 20 MHz 23±1.5 dBm @ MCS7/15 20 MHz 18±1.5 dBm @ MCS7/15 40 MHzTransmitter Power for 802.11b26±1.5 dBm @ 1 Mbps 26±1.5 dBm @ 1 Mbps 26±1.5 dBm @ 5.5 Mbps 25±1.5 dBm @ 5.5 Mbps 25±1.5 dBm @ 6 to 24 Mbps 20±1.5 dBm @ 36 Mbps 20±1.5 dBm @ 36 Mbps 20±1.5 dBm @ 36 Mbps 20±1.5 dBm @ 54 MbpsTransmitter Power for 802.11g23±1.5 dBm @ 6 to 24 Mbps 20±1.5 dBm @ 36 Mbps 20±1.5 dBm @ 54 Mbps 20±1.5 dBm @ 54 MbpsTransmitter Power for 802.11n (2.4 GHz)23±1.5 dBm @ MCS0/8 20 MHz	Transmission Rate	802.11a/g: 6 to 54 Mbps			
18±1.5 dBm @ MCS7/15 20 MHz 23±1.5 dBm @ MCS0/8 40 MHzTransmitter Power for 802.11b26±1.5 dBm @ 1 Mbps 26±1.5 dBm @ 2 Mbps 26±1.5 dBm @ 5.5 Mbps 25±1.5 dBm @ 11 MbpsTransmitter Power for 802.11g23±1.5 dBm @ 6 to 24 Mbps 22±1.5 dBm @ 36 Mbps 20±1.5 dBm @ 48 Mbps 19±1.5 dBm @ 48 Mbps 19±1.5 dBm @ 54 MbpsTransmitter Power for 802.11n (2.4 GHz)23±1.5 dBm @ MCS0/8 20 MHz	Transmitter Power for 802.11a	21±1.5 dBm @ 36 Mbps 20±1.5 dBm @ 48 Mbps	bps		
26±1.5 dBm @ 2 Mbps 26±1.5 dBm @ 5.5 Mbps 25±1.5 dBm @ 11 MbpsTransmitter Power for 802.11g23±1.5 dBm @ 6 to 24 Mbps 22±1.5 dBm @ 36 Mbps 	Transmitter Power for 802.11n (5 GHz)	18±1.5 dBm @ MCS7/15 23±1.5 dBm @ MCS0/8 4	20 MHz 10 MHz		
22±1.5 dBm @ 36 Mbps 20±1.5 dBm @ 48 Mbps 19±1.5 dBm @ 54 Mbps Transmitter Power for 802.11n (2.4 GHz) 23±1.5 dBm @ MCS0/8 20 MHz	Transmitter Power for 802.11b	26±1.5 dBm @ 2 Mbps 26±1.5 dBm @ 5.5 Mbps			
	Transmitter Power for 802.11g	22±1.5 dBm @ 36 Mbps 20±1.5 dBm @ 48 Mbps	bps		
17±1.5 dBm @ MCS7/15 20 MHz 23±1.5 dBm @ MCS0/8 40 MHz 17±1.5 dBm @ MCS7/15 40 MHz	Transmitter Power for 802.11n (2.4 GHz)	17±1.5 dBm @ MCS7/15 23±1.5 dBm @ MCS0/8 4	20 MHz 10 MHz		
Transmitter Power US EU JP	Transmitter Power		US	FU	JP
2.4 GHz 26 dBm 18 dBm 18 dBm		2.4 GHz			
5 GHz (UNII-1) 23 dBm 23 dBm 23 dBm		5 GHz (UNII-1)	23 dBm	23 dBm	23 dBm
5 GHz (UNII-2) 23 dBm 23 dBm 23 dBm		5 GHz (UNII-2)	23 dBm	23 dBm	23 dBm
5 GHz (UNII-2e) 23 dBm 23 dBm 23 dBm		5 GHz (UNII-2e)	23 dBm	23 dBm	23 dBm
5 GHz (UNII-3) 23 dBm – –		5 GHz (UNII-3)	23 dBm	_	-
Note: Based on regional regulations, the maximum transmission power allowed or the UNII bands is restricted in the firmware, as indicated above.					ower allowed on
Receiver Sensitivity for 802.11a (measured at 5.680 GHz) Typ88 @ 9 Mbps Typ87 @ 12 Mbps Typ85 @ 18 Mbps Typ81 @ 24 Mbps Typ78 @ 36 Mbps Typ74 @ 48 Mbps		Typ88 @ 9 Mbps Typ87 @ 12 Mbps Typ85 @ 18 Mbps Typ81 @ 24 Mbps Typ78 @ 36 Mbps			

3. DFS (Dynamic Frequency Selection) channel support: In AP mode, when a radar signal is detected, the device will automatically switch to another channel. However, according to regulations, after switching channels, a 60-second availability check period is required before starting the service.



	Typ73 @ 54 Mbps Note ⁴
Receiver Sensitivity for 802.11n (5 GHz; measured at 5.680 GHz)	Typ69 dBm @ MCS7 20 MHz Typ70 dBm @ MCS15 20 MHz Typ64 dBm @ MCS7 40 MHz Typ66 dBm @ MCS15 40 MHz Note ⁴
Receiver Sensitivity for 802.11b (measured at 2.437 GHz)	Typ89 dBm @ 1 Mbps Typ89 dBm @ 2 Mbps Typ89 dBm @ 5.5 Mbps Typ88 dBm @ 11 Mbps
Receiver Sensitivity for 802.11g (measured at 2.437 GHz)	Typ88 dBm @ 6 Mbps Typ88 dBm @ 9 Mbps Typ88 dBm @ 12 Mbps Typ87 dBm @ 18 Mbps Typ84 dBm @ 24 Mbps Typ81 dBm @ 36 Mbps Typ77 dBm @ 48 Mbps Typ75 dBm @ 54 Mbps
Receiver Sensitivity for 802.11n (2.4 GHz; measured at 2.437 GHz)	Typ70 dBm @ MCS7 20 MHz Typ70 dBm @ MCS15 20 MHz Typ64 dBm @ MCS7 40 MHz Typ65 dBm @ MCS15 40 MHz
WLAN Operation Mode	Client, Client-Router, Slave, Sniffer
Antenna	External, 2/2 dBi, Omni-directional
Antenna Connectors	2 RP-SMA female
Ethernet Interface	
10/100BaseT(X) Ports (RJ45 connector)	2
Standards	IEEE 802.3 for 10BaseT IEEE 802.3u for 100BaseT(X) IEEE 802.1Q for VLAN Tagging
Ethernet Software Features	
Management	DHCP Server/Client, HTTP, IPv4, LLDP, SMTP, SNMPv1/v2c/v3, Syslog, TCP/IP, Telnet, UDP, Proxy ARP, VLAN, Wireless Search Utility, MXview, MXconfig
Security	HTTPS/SSL, RADIUS, SSH
Time Management	NTP Client, SNTP Client
Firewall	
Filter	ICMP, MAC address, IP protocol, Port-based
Serial Interface	
Connector	DB9 male
Serial Standards	RS-232, RS-422/485, RS-232/422/485
Operation Modes	Disabled, Real COM, RFC2217, TCP Client, TCP Server, UDP
Data Bits	5, 6, 7, 8
Stop Bits	1, 1.5, 2
Parity	None, Even, Odd, Space, Mark

^{4.} Due to a limitation in the receiver sensitivity performance for channels 153 and 161, it is recommended to avoid using these channels in your critical applications.



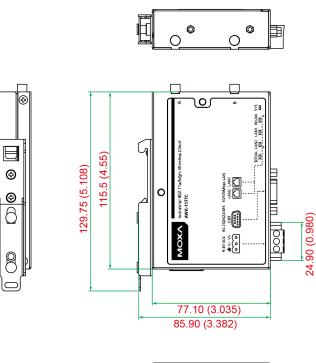
Flow Control	None, RTS/CTS, XON/XOFF
Baudrate	75 bps to 921.6 kbps
Serial Data Log	256 KB
Serial Signals	
RS-232	TxD, RxD, RTS, CTS, DCD, GND, DTR, DSR
RS-422	Tx+, Tx-, Rx+, Rx-, GND
RS-485-2w	Data+, Data-, GND
RS-485-4w	Tx+, Tx-, Rx+, Rx-, GND
LED Interface	
LED Indicators	SYS, LAN1, LAN2, WLAN, Serial
Input/Output Interface	
Buttons	Reset button
Physical Characteristics	
Housing	Metal
IP Rating	IP30
Dimensions	77.1 x 115.5 x 26 mm (3.04 x 4.55 x 1.02 in)
Weight	470 g (1.03 lb)
Installation	DIN-rail mounting, Wall mounting (with optional kit)
Power Parameters	
Input Voltage	9 to 30 VDC
Power Connector	1 removable 3-contact terminal block(s)
Power Consumption	11.7 W (max.)
Reverse Polarity Protection	Supported
Environmental Limits	
Operating Temperature	Standard Models: 0 to 60°C (32 to 140°F) Wide Temp. Models: -40 to 75°C (-40 to 167°F)
Storage Temperature (package included)	-40 to 85°C (-40 to 185°F)
Ambient Relative Humidity	5 to 95% (non-condensing)
Standards and Certifications	
EMC	EN 61000-6-2/-6-4, EN 55032/24
EMI	CISPR 22, FCC Part 15B Class A
EMS	IEC 61000-4-2 ESD: Contact: 8 kV; Air: 15 kV IEC 61000-4-3 RS: 80 MHz to 1 GHz: 10 V/m IEC 61000-4-4 EFT: Power: 2 kV; Signal: 1 kV IEC 61000-4-5 Surge: Power: 2 kV; Signal: 1 kV IEC 61000-4-6 CS: 10 V IEC 61000-4-8 PFMF
Radio	EN 300 328, EN 301 489-1/17, EN 301 893, FCC ID SLE-1137C, ANATEL, MIC, NCC, SRRC, WPC, KC, RCM



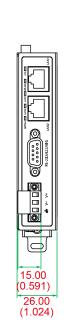
Road Vehicles	E mark E1
Safety	EN 60950-1, UL 60950-1
Vibration	IEC 60068-2-6
MTBF	
Time	1,125,942 hrs
Standards	Telcordia SR332
Warranty	
Warranty Period	5 years
Details	See www.moxa.com/warranty
Package Contents	
Device	1 x AWK-1137C Series wireless client
Installation Kit	1 x DIN-rail kit
Antenna	2 x 2.4/5 GHz antenna
Documentation	1 x quick installation guide 1 x warranty card

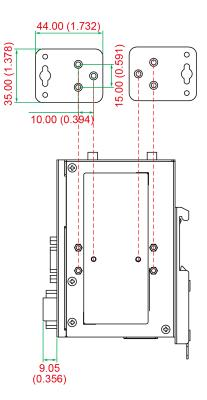
Dimensions

Unit: mm (inch)



	te Maintenarce Port	
ų.		,







Ordering Information

Model Name	Band	Standards	Operating Temp.
AWK-1137C-EU	EU	802.11a/b/g/n	0 to 60°C
AWK-1137C-EU-T	EU	802.11a/b/g/n	-40 to 75°C
AWK-1137C-JP	JP	802.11a/b/g/n	0 to 60°C
AWK-1137C-JP-T	JP	802.11a/b/g/n	-40 to 75°C
AWK-1137C-US	US	802.11a/b/g/n	0 to 60°C
AWK-1137C-US-T	US	802.11a/b/g/n	-40 to 75°C

Accessories (sold separately)

Antennas

ANT-WDB-ANF-0407	2.4/5 GHz, omni-directional antenna, 4/7 dBi, N-type (male)
ANT-WDB-ANF-0609	2.4/5 GHz, omni-directional antenna, 6/9 dBi, N-type (female)
ANT-WDB-ANM-0306	2.4/5 GHz, omni-directional antenna, 3/6 dBi, N-type (male)
ANT-WDB-ANM-0407	2.4/5 GHz, dual-band omni-directional antenna, 4/7 dBi, N-type (male)
ANT-WDB-ANM-0502	2.4/5 GHz, omni-directional antenna, 5/2 dBi, N-type (male)
ANT-WDB-ANM-0609	2.4/5 GHz, omni-directional antenna, 6/9 dBi, N-type (male)
ANT-WDB-ARM-02	2.4/5 GHz, omni-directional rubber duck antenna, 2 dBi, RP-SMA (male)
ANT-WDB-ARM-0202	2.4/5 GHz, panel antenna, 2/2 dBi, RP-SMA (male)
ANT-WDB-PNF-1518	2.4/5 GHz, panel antenna, 15/18 dBi, N-type (female)
MAT-WDB-CA-RM-2-0205	2.4/5 GHz, ceiling antenna, 2/5 dBi, MIMO 2x2, RP-SMA-type (male)
MAT-WDB-DA-RM-2-0203-1m	2.4/5 GHz, desktop antenna, 2/3 dBi, MIMO 2x2, RP-SMA-type (male), 1 m cable
MAT-WDB-PA-NF-2-0708	2.4/5 GHz, panel antenna, 7/8 dBi, MIMO 2x2, N-type (female)
ANT-WSB5-ANF-12	5 GHz, omni-directional antenna, 12 dBi, N-type (female)
ANT-WSB5-PNF-18	5 GHz, directional panel antenna, 18 dBi, N-type (female)
ANT-WSB-ANF-09	2.4 GHz, omni-directional antenna, 9 dBi, N-type (female)
ANT-WSB-PNF-12	2.4 GHz, directional panel antenna, 12dBi, N-type (female)
ANT-WSB-PNF-18	2.4 GHz, directional panel antenna, 18 dBi, N-type (female)
ANT-WSB-AHRM-05-1.5m	2.4 GHz, omni-directional/dipole antenna, 5 dBi, RP-SMA (male), 1.5 m cable
Wireless Antenna Cables	
A-CRF-RFRM-S2-60	SS402 cable, RP-SMA (male) to RP-SMA (female)
A-CRF-RFRM-R4-150	RF magnetic stand, RP-SMA (male) to RP-SMA (female), RG-174/U cable, 1.5 m
A-CRF-RMNM-L1-300	N-type (male) to RP SMA (male), LMR-195 Lite cable, 3 m
A-CRF-RMNM-L1-600	N-type (male) to RP SMA (male), LMR-195 Lite cable, 6 m
A-CRF-RMNM-L1-900	N-type (male) to RP SMA (male), LMR-195 Lite cable, 9 m
CRF-N0117SA-3M	N-type (male) to RP SMA (male), CFD200 cable, 3 m
Surge Arrestors	
A-SA-NFNF-01	Surge arrestor, N-type (female) to N-type (female)
A-SA-NMNF-01	Surge arrester, N-type (female) to N-type (male)
Wireless Adapters	

A-ADP-RJ458P-DB9F-ABC01

DB9 female to RJ45 connector for the ABC-01



Wireless Terminating Resistors

A-TRM-50-NM	Terminating Resistor, 50 ohm, RP-SMA Male
Wall-Mounting Kits	
WK-35-01	Wall-mounting kit, 2 plates, 6 screws, 35 x 44 x 2.5 mm
© Moxa Inc. All rights reserved. Undated Sep 05, 2019	

© Moxa Inc. All rights reserved. Updated Sep 05, 2019.

This document and any portion thereof may not be reproduced or used in any manner whatsoever without the express written permission of Moxa Inc. Product specifications subject to change without notice. Visit our website for the most up-to-date product information.

