UC-3100 Series

Arm-based computing platform with wireless built in



Feature and Benefits

- Armv7 Cortex-A8 1000 MHz processor
- Integrated Wi-Fi 802.11a/b/g/n and LTE Cat. 1 for the US, EU, APAC, and **AUS** regions
- Bluetooth 4.2 support for the US region
- · Industrial CAN 2.0 A/B protocols supported
- · Robust root file system to prevent the system from being bricked due to a firmware update failure
- -30 to 70°C system operating temperature
- Meets the EN 61000-6-2 and EN 61000-6-4 standards for industrial EMC applications
- · Moxa Industrial Linux with 10-year long-term support

Certifications











Introduction

Moxa's UC-3100 Series computers can be used as smart gateways in the field for data pre-processing and transmission, as well as for other embedded data-acquisition applications. The series includes 9 models, each supporting different wireless options and protocols. The UC-3100's advanced heat dissipation design makes it suitable for use in temperatures ranging from -30 to 70°C. In fact, the Wi-Fi and LTE connections can be used simultaneously in both cold and hot environments, allowing you to maximize the data pre-processing and data transmission capabilities of your applications in most harsh environments.

The UC-3100 is more than just a hardware solution. In order to offer a better user experience with a Moxa Arm-based computer, the UC-3100 supports the following software features, allowing you to use the most suitable configuration for your application.

- High VPN performance; more than 70 Mbps Ethernet throughput with AES-256 encryption
- Robust file system to prevent the system from being bricked due to a firmware upgrade failure
- · Real COM mode to provide a control interface to Moxa's NPort products

In addition, Moxa provides 10 years of Linux OS support. With a new version of the Debian repository released on an average every 2 to 3 years, you can create a reliable solution that will be supported now and long into the future.

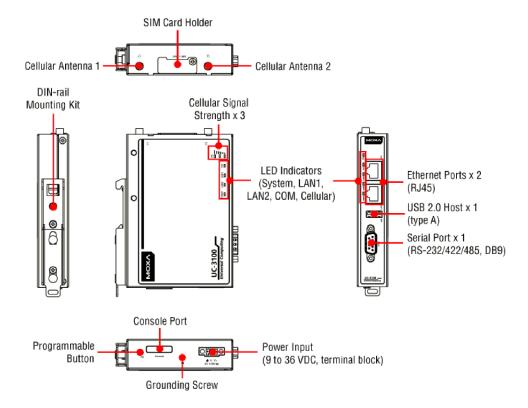
Applications

- Remote Terminal Unit (RTU)
- · Data acquisition
- M2M communication (smart gateway)
- · Digital signage
- · Factory automation

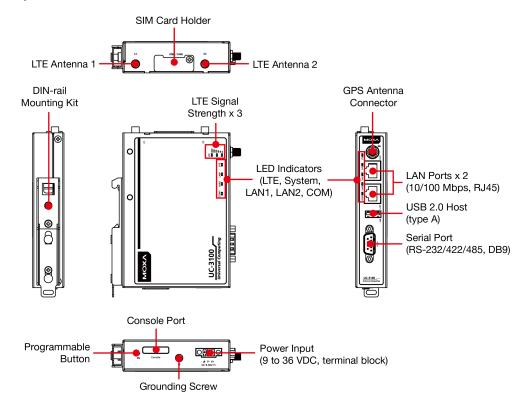
- · In-vehicle monitor/data logger (transportation)
- · Programmable router
- · Energy usage optimization
- Predictive maintenance
- · Asset management

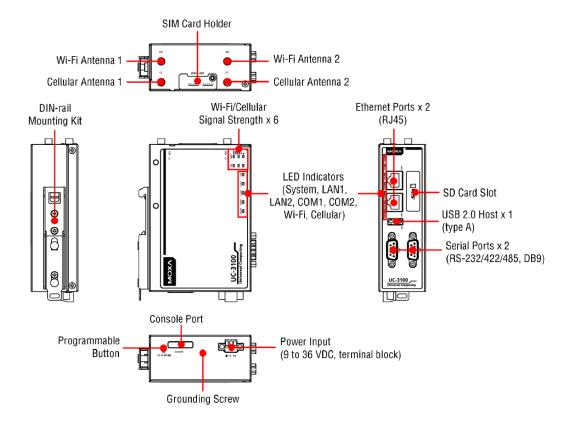
Appearance

UC-3101

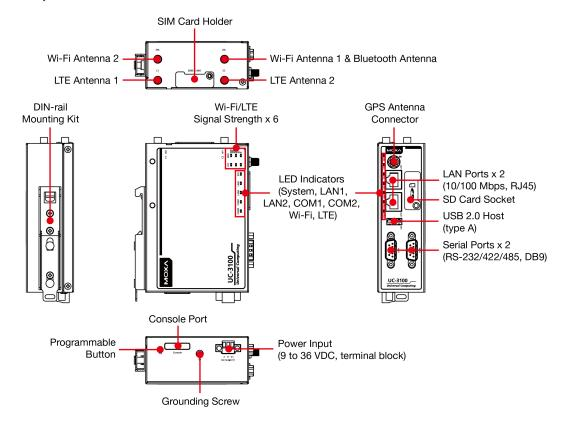


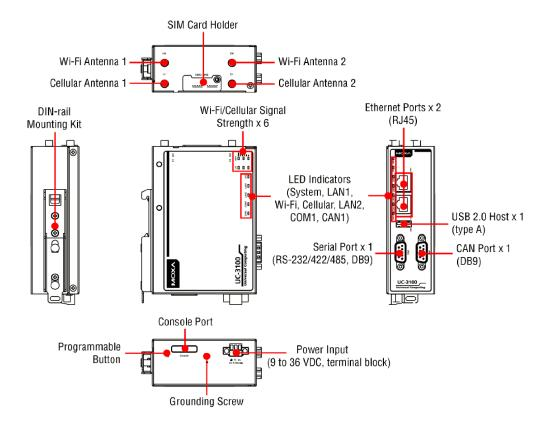
UC-3101 (US Model)



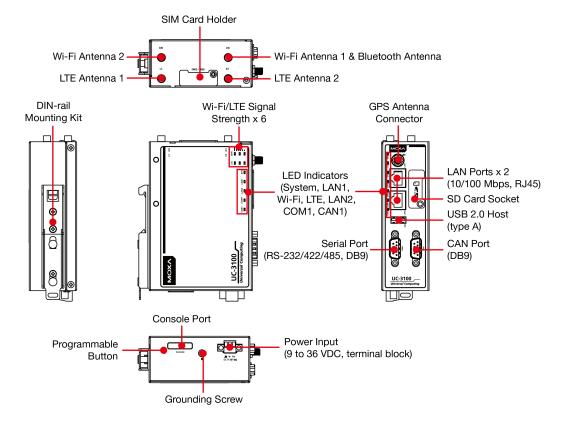


UC-3111 (US Model)





UC-3121 (US Model)



Specifications

Computer				
	<u></u>			
	COL	nn	ше	r

CPU	Armv7 Cortex-A8 1 GHz
DRAM	1 GB DDR3 for all US models 512 MB DDR3 for all EU and AU models



Supported OS	Linux Debian 9 kernel 4.4 (Moxa Industrial Linux)
Storage Pre-installed	8 GB eMMC for all US models 4 GB eMMC for all EU and AU models
Storage Slot	UC-3111-T-US-LX: SD slots x 1 UC-3121-T-US-LX: SD slots x 1 UC-3111-T-EU-LX: SD slots x 1 UC-3111-T-AU-LX: SD slots x 1
Computer Interface	
Ethernet Ports	Auto-sensing 10/100 Mbps ports (RJ45 connector) x 2
Serial Ports	UC-3101/3121: RS-232/422/485 ports x 1, software-selectable (DB9) UC-3111: RS-232/422/485 ports x 2, software-selectable (DB9)
USB 2.0	USB 2.0 hosts x 1, type-A connectors
Cellular Antenna Connector	SMA x 2
SIM Format	Nano
Number of SIMs	2
GPS Antenna Connector	SMA x 1 (US models only)
Wi-Fi Antenna Connector	RP-SMA x 2 for UC-3111/UC-3121 only
Console Port	RS-232 (TxD, RxD, GND), 4-pin header output (115200, n, 8, 1)
Ethernet Interface	
Magnetic Isolation Protection	1.5 kV (built-in)
Cellular Interface	
Band Options	US models: LTE Bands: Band 2 (1900 MHz) / Band 4 (1700 MHz) / Band 5 (850 MHz) / Band 12 (700 MHz) / Band 13 (700 MHz) / Band 14 (700 MHz) / Band 66 (1700 MHz) / Band 71 (600 MHz) UMTS Bands: 2 (1900 MHz) / Band 4 (1700 MHz) / Band 5 (850 MHz) Carrier Approval: Verizon, AT&T EU models: LTE Bands: Band 1 (2100 MHz) / Band 3 (1800 MHz) / Band 8 (900 MHz) / Band 20 (800 MHz) / Band 28 (700 MHz) GSM Bands: 900 MHz / 1800 MHz AU models: LTE Bands: 3 (1800 MHz) / Band 5 (850 MHz) / Band 8 (900 MHz) / Band 28 (700 MHz)
W/I AN Interface	UMTS Bands: 1 (2100 MHz) / Band 5 (850 MHz) / Band 8 (900 MHz)
WLAN Interface WLAN Standards	802.11a/b/g/n: UC-3111-T-LX and UC-3121-T-LX models
TE III Olailaalas	Bluetooth 4.2 compliance: UC-3111-T-LX and UC-3121-T-LX models
Frequency Band	2.4 GHz/5 GHz: UC-3111-T-LX and UC-3121-T-LX models
Serial Interface	
Data Bits	5, 6, 7, 8
Parity	None, Even, Odd, Space, Mark



Stop Bits

1, 1.5, 2

Serial Signals

Serial Signals	
RS-232	TxD, RxD, RTS, CTS, DTR, DSR, DCD, GND
RS-422	Tx+, Tx-, Rx+, Rx-, GND
RS-485-2w	Data+, Data-, GND
RS-485-4w	Tx+, Tx-, Rx+, Rx-, GND
CAN Interface	
Baudrate	UC-3121-T-US-LX: 10 to 1000 kbps UC-3121-T-EU-LX: 10 to 1000 kbps UC-3121-T-AU-LX: 10 to 1000 kbps
Connector	UC-3121-T-US-LX: DB9 male UC-3121-T-EU-LX: DB9 male UC-3121-T-AU-LX: DB9 male
Isolation	UC-3121-T-US-LX: 2 kV (built-in) UC-3121-T-EU-LX: 2 kV (built-in) UC-3121-T-AU-LX: 2 kV (built-in)
Signals	UC-3121-T-US-LX: CAN_H, CAN_L, CAN_GND, CAN_SHLD, CAN_V+, GND UC-3121-T-EU-LX: CAN_H, CAN_L, CAN_GND, CAN_SHLD, CAN_V+, GND UC-3121-T-AU-LX: CAN_H, CAN_L, CAN_GND, CAN_SHLD, CAN_V+, GND
LED Indicators	
System	Power x 1
CAN	UC-3121-T-US-LX: 1 per port (Tx, Rx) UC-3121-T-EU-LX: 1 per port (Tx, Rx) UC-3121-T-AU-LX: 1 per port (Tx, Rx)
Serial	1 per port (Tx, Rx)
LAN	1 per port (10/100 Mbps)
Wireless Signal Strength	UC-3101: 3 x cellular UC-3111/UC-3121: 3 x cellular and 3 x Wi-Fi
Power Parameters	
Power Consumption	UC-3101: 6 W (max.) UC-3111/UC-3121: 8 W (max.)
Input Current	500 mA @ 12 VDC
Input Voltage	9 to 36 VDC
Physical Characteristics	
Housing	Metal
Installation	DIN-rail mounting Wall mounting (with optional kit)
Dimensions (without ears)	128.5 x 89.1 x 26 mm (5.06 x 3.51 x 1.02 in) for UC-3101 128.5 x 89.1 x 41 mm (5.06 x 3.51 x 1.61 in) for UC-3111/UC-3121
Weight	Product only: 550 g (1.22 lb)
Environmental Limits	
Operating Temperature	US Models: -40 to 70°C (-40 to 158°F) All other models: -30 to 70°C (-22 to 158°F)



www.moxa.com

Ambient Relative Humidity	5 to 95% (non-condensing)
Vibration	5 Grms @ IEC 60068-2-64, random wave, 5-500 Hz, 1 hr per axis (without USB devices attached)
Shock	IEC 60068-2-27
Standards and Certifications	
EMC	EN 61000-6-2/-6-4 EN 55032/24
ЕМІ	CISPR 22, FCC Part 15B Class A
EMS	IEC 61000-4-2 ESD: Contact: 4 kV; Air: 8 kV IEC 61000-4-3 RS: 80 MHz to 1 GHz: 10 V/m IEC 61000-4-4 EFT: Power: 2 kV; Signal: 1 kV IEC 61000-4-5 Surge: Power: 0.5 kV; Signal: 1 kV IEC 61000-4-6 CS: 10 V IEC 61000-4-8 PFMF
Cellular Standards	EN 301511 EN 301908-1 EN 62311(MPE SAR) EN 301489-1/-52 EN 301489-1/17
Radio Frequency	FCC PTCRB RCM
Safety	IEC 60950-1 IEC 62368-1 UL 62368-1 UL 60950-1
WLAN Standards	EN 301489-1-17 EN 300328 EN 301893
Green Product	RoHS, CRoHS, WEEE
Hazardous Locations	Class I Division 2 IECEx ATEX
MTBF	
Time	UC-3101-T-US-LX: 702,846 hrs UC-3101-T-EU-LX: 585,775 hrs UC-3101-T-AU-LX: 585,775 hrs UC-3111-T-US-LX: 465,569 hrs UC-3111-T-EU-LX: 416,081 hrs UC-3111-T-AU-LX: 416,081 hrs UC-3121-T-US-LX: 474,796 hrs UC-3121-T-EU-LX: 428,931 hrs UC-3121-T-AU-LX: 428,931 hrs
Standards	Telcordia (Bellcore) Standard
Warranty	
Warranty Period	5 years
Details	See www.moxa.com/warranty



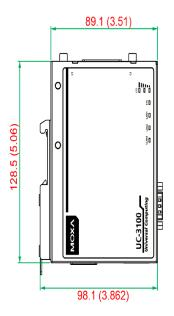
Package Contents

Device	1 x UC-3100 Series computer
Cable	1 x terminal block to power jack converter
Documentation	1 x quick installation guide 1 x warranty card

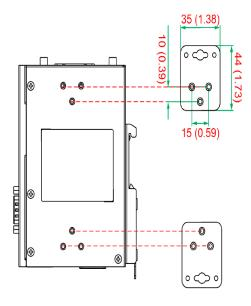
Dimensions

UC-3101

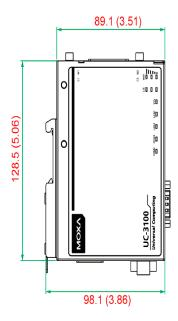
Unit: mm (inch)

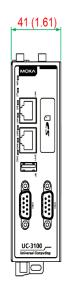


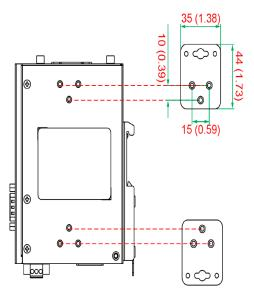




Unit: mm (inch)

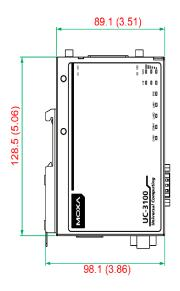


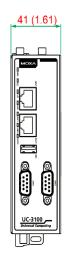


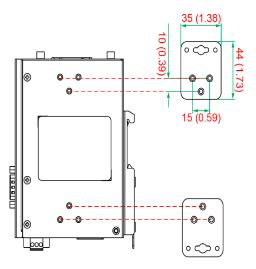


UC-3121

Unit: mm (inch)







Ordering Information

Model Name	Carrier Approva I	Wi-Fi	CAN	SD Slot	Serial	CPU	RAM	еММС	USB	LTE	BLT	SIM Slots
UC-3101-T-US- LX	AT&T, Verizon	-	-	-	1	1 GHz	1 GB	8 GB	1	Cat. 1	-	2
UC-3111-T-US- LX	AT&T, Verizon	✓	-	1	2	1 GHz	1 GB	8 GB	1	Cat. 1	✓	2
UC-3121-T-US- LX	AT&T, Verizon	√	1	1	1	1 GHz	1 GB	8 GB	1	Cat. 1	✓	2
UC-3101-T-EU- LX	-	-	-	-	1	1 GHz	512 MB	4 GB	1	Cat. 1	-	2
UC-3111-T-EU- LX	-	✓	-	1	2	1 GHz	512 MB	4 GB	1	Cat. 1	-	2
UC-3121-T-EU- LX	-	✓	1	-	1	1 GHz	512 MB	4 GB	1	Cat. 1	-	2
UC-3101-T-AU- LX	-	-	-	-	1	1 GHz	512 MB	4 GB	1	Cat. 1	-	2
UC-3111-T-AU- LX	-	✓	-	1	2	1 GHz	512 MB	4 GB	1	Cat. 1	-	2
UC-3121-T-AU- LX	-	✓	1	-	1	1 GHz	512 MB	4 GB	1	Cat. 1	-	2

Accessories (sold separately)

Power Adapters
PWR-24270-DT-S1

Power Cords	
PWC-C7AU-2B-183	Power cord with Australian (AU) plug, 2.5A/250V, 1.83 m
PWC-C7CN-2B-183	Power cord with three-prong China (CN) plug, 2.5A/250V, 1.83 m
PWC-C7EU-2B-183	Power cord with Continental Europe (EU) plug, 2.5A/250V, 1.83 m
PWC-C7UK-2B-183	Power cord with United Kingdom (UK) plug, 2.5A/250V, 1.83 m
PWC-C7US-2B-183	Power cord with United States (US) plug, 10A/125V, 1.83 m

Power adapter, input voltage 90 to 264 VAC, output voltage 24 V with 2.5 A DC load

Cables

CBL-F9DPF1x4-BK-100	Console cable with 4-pin connector, 1 m
---------------------	---

DIN-Rail Mounting Kits

UC-3100 DIN-Rail Kit	DIN-rail kit with screws
----------------------	--------------------------

Wall-Mounting Kits

UC-3100 Wall-Mounting Kit	Wall-mounting kit with screws
00-5100 Wall-Moulling Kit	Wall-Illoullulla kit with 3016W3

Antennas

ANT-LTE-ASM-02	GPRS/EDGE/UMTS/HSPA/LTE, omni-directional rubber duck antenna, 2 dBi
ANT-WDB-ARM-02	2.4/5 GHz, omni-directional rubber duck antenna, 2 dBi, RP-SMA (male)
ANT-LTEUS-ASM-01	GSM/GPRS/EDGE/UMTS/HSPA/LTE, omni-directional rubber duck antenna, 1 dBi

© Moxa Inc. All rights reserved. Updated Oct 27, 2020.

This document and any portion thereof may not be reproduced or used in any manner whatsoever without the express written permission of Moxa Inc. Product specifications subject to change without notice. Visit our website for the most up-to-date product information.

