TCF-142 Series

RS-232/422/485 to fiber converters



Features and Benefits

- · Ring and point-to-point transmission
- Extends RS-232/422/485 transmission up to 40 km with single-mode (TCF-142-S) or 5 km with multi-mode (TCF-142-M)
- · Decreases signal interference
- · Protects against electrical interference and chemical corrosion
- · Supports baudrates up to 921.6 kbps
- Wide-temperature models available for -40 to 75°C environments

Certifications



Introduction

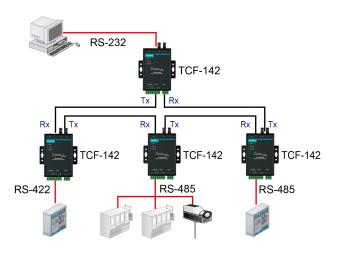
The TCF-142 media converters are equipped with a multiple interface circuit that can handle RS-232 or RS-422/485 serial interfaces and multimode or single-mode fiber. TCF-142 converters are used to extend serial transmission up to 5 km (TCF-142-M with multi-mode fiber) or up to 40 km (TCF-142-S with single-mode fiber). The TCF-142 converters can be configured to convert either RS-232 signals, or RS-422/485 signals, but not both at the same time.

Automatic Baudrate Detection

The TCF-142 converters can automatically detect the serial baudrate, which is an extremely convenient feature. Even if a device's baudrate is changed, the signal will still be transmitted through the media converter without any data loss.

Ring Operation

The TCF-142 converters can be used to connect serial devices to a fiber ring. To form the ring, connect the Tx port of one TCF-142 to the Rx port of a neighboring converter. Once the ring is set up, simply use the DIP switches to configure the TCF-142 converters for ring mode. When one node transmits a signal, the signal travels around the ring until it returns back to the transmitting unit, which then blocks the signal. With the TCF-142, you can set up fiber rings that have a total circumference of up to 100 km.



Automatic Data Direction Control (ADDC®)

ADDC® is a patented hardware data flow solution developed by Moxa to handle RS-485 data direction control. ADDC® senses and controls RS-485 data direction automatically, making it unnecessary to use the handshaking signal.

Specifications

Serial Interface	
No. of Ports	2
Serial Standards	RS-232, RS-422, RS-485
Baudrate	50 bps to 921.6 kbps (supports non-standard baudrates)



Flow Control

Optical Fiber

ADDC® (automatic data direction control) for RS-485

Optical Fiber	Low-{	Speed Fiber Module	Multi-Mode	Single-Mod
	Fiber Cable Requirements		50/125 μm, 800 MHz	- G.652
	- Fiber		62.5/125 μm, 500 MHz	
	т	ypical Distance	5 km	40 km
		Typical (nm)	850	1310
	Wavelength	TX Range (nm)	840 to 860	1290 to 133
		RX Range (nm)	800 to 900	1100 to 165
		TX Range (dBm)	0 to -5	0 to -5
	Optical Power	RX Range (dBm)	0 to -20	0 to -25
	Power	Link Budget (dB)	15	20
		Dispersion Penalty (dB)	1	1
			sure the fiber TX power, se ne serial converter's serial p	
Pull High/Low Resistor for RS-485	1 kilo-ohm, 15	1 kilo-ohm, 150 kilo-ohms		
S-485 Data Direction Control	ADDC® (autor	ADDC® (automatic data direction control)		
erminator for RS-485	N/A, 120 ohms	N/A, 120 ohms, 120 kilo-ohms		
Connector	7-pin terminal	7-pin terminal block		
atency	300 ns	300 ns		
Serial Signals				
RS-232	TxD, RxD, GNI	TxD, RxD, GND		
3S-422	Tx+, Tx-, Rx+,	Tx+, Tx-, Rx+, Rx-, GND		
RS-485-4w	Tx+, Tx-, Rx+,	Tx+, Tx-, Rx+, Rx-, GND		
RS-485-2w	Data+, Data-, 0	Data+, Data-, GND		
Power Parameters				
lo. of Power Inputs	1			
nput Current	70 to 140 mA @	@ 12 to 48 VDC		
nput Voltage	12 to 48 VDC	12 to 48 VDC		
Overload Current Protection	Supported	Supported		
Power Connector	Terminal block	Terminal block		
Power Consumption	70 to 140 mA @	70 to 140 mA @ 12 to 48 VDC		
Physical Characteristics				
P Rating	IP30	IP30		
Housing	Metal	Metal		

Dimensions (without ears)

Dimensions (with ears)



90 x 100 x 22 mm (3.54 x 3.94 x 0.87 in)

67 x 100 x 22 mm (2.64 x 3.94 x 0.87 in)

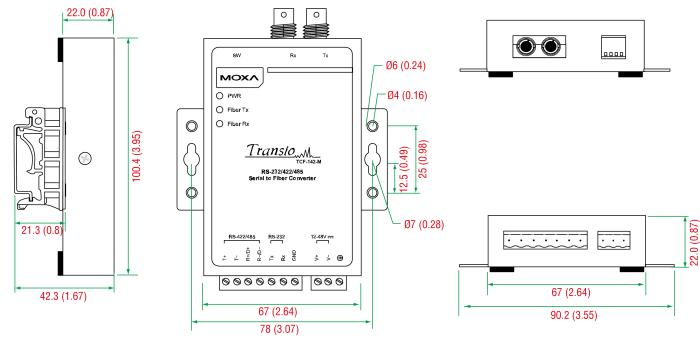
Weight	320 g (0.71 lb)
Installation	Wall mounting
Environmental Limits	
Operating Temperature	Standard Models: 0 to 60°C (32 to 140°F) Wide Temp. Models: -40 to 75°C (-40 to 167°F)
Storage Temperature (package included)	-40 to 85°C (-40 to 185°F)
Ambient Relative Humidity	5 to 95% (non-condensing)
Standards and Certifications	
EMC	EN 55032/24
EMI	CISPR 32, FCC Part 15B Class A
EMS	IEC 61000-4-2 ESD: Contact: 4 kV; Air: 8 kV IEC 61000-4-3 RS: 80 MHz to 1 GHz: 10 V/m IEC 61000-4-4 EFT: Power: 1 kV IEC 61000-4-5 Surge: Power: 1 kV IEC 61000-4-6 CS: 3 V IEC 61000-4-8 PFMF
Environmental Testing	IEC 60068-2-1 IEC 60068-2-2 IEC 60068-2-3
Safety	EN 60950-1, IEC 60950-1
Vibration	IEC 60068-2-6
MTBF	
Time	780,480 hrs
Standards	Telcordia (Bellcore), GB
Warranty	
Warranty Period	5 years
Details	See www.moxa.com/warranty
Package Contents	
Device	1 x TCF-142 Series converter
Installation Kit	1 x rubber stand
Documentation	1 x quick installation guide 1 x warranty card



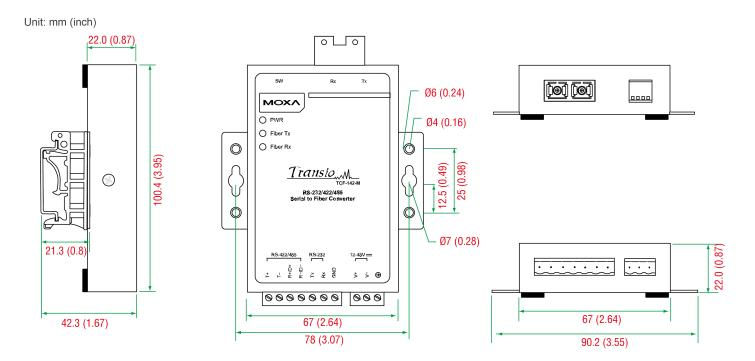
Dimensions

TCF-142-M/S-ST

Unit: mm (inch)



TCF-142-M/S-SC



Ordering Information

Model Name	Operating Temp.	Fiber Module Type
TCF-142-M-ST	0 to 60°C	Multi-mode ST
TCF-142-M-SC	0 to 60°C	Multi-mode SC
TCF-142-S-ST	0 to 60°C	Single-mode ST
TCF-142-S-SC	0 to 60°C	Single-mode SC



Model Name	Operating Temp.	Fiber Module Type
TCF-142-M-ST-T	-40 to 75°C	Multi-mode ST
TCF-142-M-SC-T	-40 to 75°C	Multi-mode SC
TCF-142-S-ST-T	-40 to 75°C	Single-mode ST
TCF-142-S-SC-T	-40 to 75°C	Single-mode SC

Accessories (sold separately)

DIN-Rail Mounting Kits

DK35A	DIN-rail mounting kit, 35 mm
Power Adapters	
PWR-12125-USJP-S1	Non-locking barrel plug, 12 VDC, 1.25 A, 100 to 240 VAC, United States/Japan (US/JP) plug, 0 to 40°C operating temperature
PWR-12150-AU-S2	Non-locking barrel plug, 12 VDC, 1.5 A, 100 to 240 VAC, Australia (AU) plug, 0 to 40°C operating temperature
PWR-12150-EU-S2	Non-locking barrel plug, 12 VDC, 1.5 A, 100 to 240 VAC, Continental Europe (EU) Plug, 0 to 40°C operating temperature
PWR-12150-UK-S2	Non-locking barrel plug, 12 VDC, 1.5 A, 100 to 240 VAC, United Kingdom (UK) plug, 0 to 40°C operating temperature
PWR-12150-CN-S1	Non-locking barrel plug, 12 VDC, 1.5 A, 100 to 240 VAC, China (CN) plug, 0 to 40° C
Power Cords	
CBL-PJTB-10	Non-locking barrel plug to bare-wire cable

© Moxa Inc. All rights reserved. Updated Apr 14, 2020.

This document and any portion thereof may not be reproduced or used in any manner whatsoever without the express written permission of Moxa Inc. Product specifications subject to change without notice. Visit our website for the most up-to-date product information.

