PT-510 Series

IEC 61850-3 10-port Layer 2 DIN-rail managed Ethernet switches



Features and Benefits

- IEC 61850-3 and IEEE 1613 compliant
- Turbo Ring and Turbo Chain (recovery time < 20 ms @ 250 switches), and STP/RSTP/MSTP for network redundancy
- Easy network management by web browser, CLI, Telnet/serial console, Windows utility, and ABC-01
- · Isolated universal 24 VDC or 48 VDC redundant power inputs
- Wide 110/220 VDC/VAC power supply range
- Modbus TCP, LLDP, SNMP Inform, QoS, IGMP snooping, VLAN, IEEE 802.1X, HTTPS, SNMPv3, and SSH supported
- -40 to 85°C operating temperature range

Certifications



Introduction

The PowerTrans PT-510 Series is designed to meet the demands of power substation automation systems (IEC 61850-3, IEEE 1613). The PT-510's optical fiber Fast Ethernet backbone, redundant ring, redundant power inputs (24 VDC or 48 VDC), and isolated power inputs (24 VDC, 48 VDC, or 110/220 VDC/VAC) increase the reliability of your communications and save on cabling/wiring costs. In addition, the DIN-rail and wall-mounting design of the PT-510 makes network planning easy, and allows greater flexibility by letting you install up to 10 Fast Ethernet ports for power distribution applications.

Additional Features and Benefits

- Command line interface (CLI) for quickly configuring major managed functions
- VLAN Unaware: Supports priority-tagged frames to be received by specific IEDs
- EtherNet/IP and Modbus TCP industrial Ethernet protocols supported
- Configurable by Web browser, Telnet/Serial console, CLI, Windows utility, and ABC-01 automatic backup configurator
- DHCP Option 82 for IP address assignment with different policies
- IGMP snooping and GMRP for filtering multicast traffic from industrial Ethernet protocols

Cybersecurity Features

- User passwords with multiple levels of security protect against unauthorized configuration
- SSH/HTTPS is used to encrypt passwords and data
- Lock switch ports with 802.1X port-based network access control so that only authorized clients can access the port
- RADIUS/TACACS+ allows you to manage passwords from a central location

- IEEE 802.3ad, LACP for optimum bandwidth utilization
- Bandwidth management to prevent unpredictable network status
- Multi-port mirroring for online debugging
- Automatic warning by exception through email and relay output
- RMON for proactive and efficient network monitoring
- Automatic recovery of connected device's IP addresses
- · Line-swap fast recovery
- 802.1Q VLAN allows you to logically partition traffic transmitted between selected switch ports
- Secure switch ports so that only specific devices and/or MAC addresses can access the ports
- Disable one or more ports to block network traffic
- · SNMPv3 provides encrypted authentication and access security

Specifications

Ethernet Interface

10/100BaseT(X) Ports (RJ45 connector)	PT-510-4M Series: 6 PT-510-3S Series: 7 PT-510-MM/SS Series: 8
100BaseFX Ports (multi-mode SC connector)	PT-510-SC Series: 2



100BaseFX Ports (multi-mode ST connector)	PT_510_MM	Sories: 2				
Toobasel X Ports (multi-mode ST connector)	PT-510-MM Series: 2 PT-510-4M Series: 4					
100BaseFX Ports (single-mode SC connector)	PT-510-SS Series: 2 PT-510-3S Series: 3					
100BaseFX Ports (multi-mode LC connector)	PT-510-MM Series: 2					
100BaseFX Ports (single-mode LC connector)	PT-510-SS Series: 2					
Optical Fiber	100BaseFX					
			Multi-Mode Single-Mod			
		Fiber Cable Type	OM1	50/125 μm 800 MHz x km	G.652	
		Typical Distance	4 km	5 km	40 km	
		Typical (nm)	1300		1310	
	Waveleng- th	TX Range (nm)	1260 to 1360		1280 to 1340	
		RX Range (nm)	1	100 to 1600	1100 to 1600	
		TX Range (dBm)	-10 to -20		0 to -5	
	Optical Power	RX Range (dBm)	-3 to -32		-3 to -34	
	Power	Link Budget (dB)	12		29	
		Dispersion Penalty (dB)		3	1	
	Note: When connecting a single-mode fiber transceiver, we recommend using an attenuator to prevent damage caused by excessive optical power. Note: Compute the "typical distance" of a specific fiber transceiver as follows: Link budget (dB) > dispersion penalty (dB) + total link loss (dB).					
Standards	IEEE 802.1D-2004 for Spanning Tree Protocol IEEE 802.1p for Class of Service IEEE 802.1Q for VLAN Tagging IEEE 802.1s for Multiple Spanning Tree Protocol IEEE 802.1w for Rapid Spanning Tree Protocol IEEE 802.1X for authentication IEEE 802.3 for 10BaseT IEEE 802.3a for 1000BaseT(X) IEEE 802.3ad for Port Trunk with LACP IEEE 802.3u for 100BaseT(X) and 100BaseFX IEEE 802.3x for flow control					
Ethernet Software Features						
Filter	802.1Q, GM	RP, GVRP, IGMP v1/v2c, Port-I	based VL	AN, VLAN unawar	e	
Industrial Protocols	EtherNet/IP,	Modbus TCP				
Management	Back Pressure Flow Control, BOOTP, DHCP Option 66/67/82, DHCP Server/Client, Flow control, HTTP, IPv4/IPv6, LLDP, Port Mirror, RARP, RMON, SMTP, SNMP Inform, SNMPv1/v2c/v3, Syslog, Telnet, TFTP					
МІВ	Bridge MIB, Ethernet-like MIB, MIB-II, P-BRIDGE MIB, Q-BRIDGE MIB, RMON MIB Groups 1, 2, 3, 9, RSTP MIB					
Redundancy Protocols	MSTP, RSTP, STP, Turbo Chain, Turbo Ring v1/v2					
Security	HTTPS/SSL, TACACS+, Port Lock, RADIUS, Rate Limit, SSH					
Time Management	NTP Server/Client, SNTP					



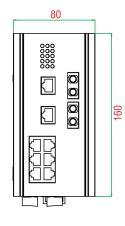
Switch Properties	
IGMP Groups	256
MAC Table Size	8 K
Max. No. of VLANs	64
Packet Buffer Size	1 Mbits
VLAN ID Range	VID 1 to 4094
Priority Queues	4
Serial Interface	
Console Port	RS-232 (RJ45)
Input/Output Interface	
Alarm Contact Channels	Resistive load: 1 A @ 24 VDC
Power Parameters	
Connection	1 removable 5-contact terminal block(s)
Input Voltage	PT-510-24/48 Series: Redundant power inputs PT-510-24 Series: 24 VDC (18 to 36 VDC) PT-510-48 Series: 48 VDC (36 to 72 VDC) PT-510-HV Series: 110/220 VAC/VDC (88 to 300 VAC, 85 to 264 VDC)
Overload Current Protection	Supported
Reverse Polarity Protection	Supported
Input Current	PT-510-24 Series: 0.39 A @ 24 VDC PT-510-48 Series: 0.18 A @ 48 VDC PT-510-HV Series: 0.234/0.148 A @ 110/220 VAC, 0.10/0.052 A @ 110/220 VDC
Physical Characteristics	
Housing	Aluminum
IP Rating	IP40
Dimensions (without ears)	80 x 160 x 110 mm (3.15 x 6.30 x 4.33 in)
Weight	1210 g (2.69 lb)
Installation	DIN-rail mounting (with optional kit)
Environmental Limits	
Operating Temperature	-40 to 85°C (-40 to 185°F) Note: Cold start requires minimum of 100 VAC @ -40°C
Storage Temperature (package included)	-40 to 85°C (-40 to 185°F)
Ambient Relative Humidity	5 to 95% (non-condensing)
Standards and Certifications	
EMI	EN 55032 Class A, CISPR 32, FCC Part 15B Class A
EMS	IEC 61000-4-2 ESD: Contact: 8 kV; Air: 15 kV IEC 61000-4-3 RS: 80 MHz to 1 GHz: 35 V/m IEC 61000-4-4 EFT: Power: 4 kV; Signal: 4 kV IEC 61000-4-5 Surge: Power: 4 kV; Signal: 4 kV IEC 61000-4-6 CS: 10 V IEC 61000-4-8 PFMF IEC 61000-4-11 DIPs

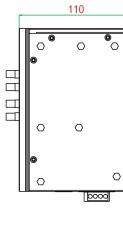


Power Substation	IEC 61850-3, IEEE 1613
Safety	UL 508
MTBF	
Time	372,276 hrs
Standards	Telcordia SR332
Warranty	
Warranty Period	5 years
Details	See www.moxa.com/warranty
Package Contents	
Device	1 x PT-510 Series switch
Cable	1 x DB9 female to RJ45 10-pin 1 x grounding cable
Installation Kit	1 x DIN-rail kit (PT-510 Series) 12 x cap, plastic, for RJ45 port (PT-510-3S Series) 13 x cap, plastic, for RJ45 port (PT-510-MM/SS Series) 11 x cap, plastic, for RJ45 port (PT-510-4M Series) 3 x cap, plastic, for SC fiber port (PT-510-3S-SC Series) 2 x cap, plastic, for SC fiber port (PT-510-MM-SC/SS-SC Series) 4 x cap, plastic, for ST fiber port (PT-510-4M Series) 2 x cap, plastic, for ST fiber port (PT-510-4M Series) 2 x cap, plastic, for ST fiber port (PT-510-4M Series) 2 x cap, plastic, for ST fiber port (PT-510-MM-ST Series) 2 x cap, plastic, for LC fiber port (PT-510-LC Series)
Documentation	1 x document and software CD 1 x quick installation guide 1 x warranty card 1 x product certificates of quality inspection, Simplified Chinese 1 x product notice, Simplified Chinese

Dimensions

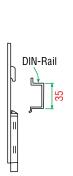
Unit: mm



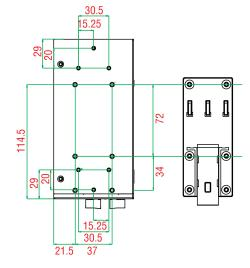


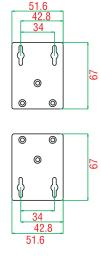
Front View

Side View



DIN-Rail Mounting Kit





Rear View

DIN-Rail Mounting Kit



Ordering Information

Model Name	10/ 100BaseT(X)	100BaseFX Single-Mode Ports with SC Connector	100BaseFX Multi-Mode Ports with SC Connector	100BaseFX Multi-Mode Ports with ST Connector	100BaseFX Single-Mode Ports with LC Connector	100BaseFX Multi-Mode Ports with LC Connector	Operating Temp.	Input Voltage
PT-510-SS- SC-24	8	2	-	-	-	-	-45 to 85°C	24 VDC
PT-510-SS- SC-48	8	2	-	-	-	-	-45 to 85°C	48 VDC
PT-510-MM- SC-24	8	-	2	-	-	-	-45 to 85°C	24 VDC
PT-510-MM- SC-48	8	-	2	-	-	-	-45 to 85°C	48 VDC
PT-510-MM- ST-24	8	-	-	2	-	-	-45 to 85°C	24 VDC
PT-510-MM- ST-48	8	-	-	2	-	-	-45 to 85°C	48 VDC
PT-510-SS- LC-24	8	-	-	-	2	-	-45 to 85°C	24 VDC
PT-510-SS- LC-48	8	-	-	-	2	-	-45 to 85°C	48 VDC
PT-510-MM- LC-24	8	-	-	-	-	2	-45 to 85°C	24 VDC
PT-510-MM- LC-48	8	-	-	-	-	2	-45 to 85°C	48 VDC
PT-510-SS- SC-HV	8	2	-	-	-	-	-45 to 85°C	110/220 VDC/ VAC
PT-510-MM- SC-HV	8	-	2	-	-	-	-45 to 85°C	110/220 VDC/ VAC
PT-510-MM- ST-HV	8	-	-	2	-	-	-45 to 85°C	110/220 VDC/ VAC
PT-510-MM- LC-HV	8	-	-	-	-	2	-45 to 85°C	110/220 VDC/ VAC
PT-510-SS- LC-HV	8	-	-	-	2	-	-45 to 85°C	110/220 VDC/ VAC
PT-510-3S-SC- HV	7	3	-	-	-	-	-45 to 85°C	110/220 VDC/ VAC
PT-510-3S-SC- 24	7	3	-	-	-	-	-45 to 85°C	24 VDC
PT-510-3S-SC- 48	7	3	-	-	-	-	-45 to 85°C	48 VDC
PT-510-4M- ST-24	6	-	-	4	-	-	-45 to 85°C	24 VDC
PT-510-4M- ST-48	6	-	-	4	-	-	-45 to 85°C	48 VDC
PT-510-4M- ST-HV	6	-	-	4	-	-	-45 to 85°C	110/220 VDC/ VAC

Accessories (sold separately)

Software

MXview

Industrial network management software designed for converged automation networks



 $\ensuremath{\textcircled{\text{\scriptsize O}}}$ Moxa Inc. All rights reserved. Updated May 16, 2019.

This document and any portion thereof may not be reproduced or used in any manner whatsoever without the express written permission of Moxa Inc. Product specifications subject to change without notice. Visit our website for the most up-to-date product information.

